Framingham State University

Academic Advising Survey Report 2019-20

(Appendix H)

Fashion Design and Retailing

Total Respondents: 17

Office of Institutional Assessment

Mark Nicholas, Ph.D.

Brittany Brown, M.Ed., Staff Assistant

Jena Shepard, B.S., Administrative Assistant

June 2020

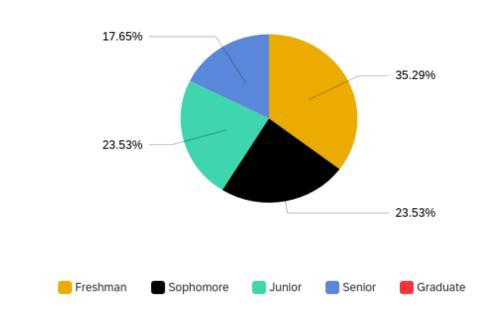
Table of Contents

Class of Respondents	3
Major of Undergraduate Respondents	3
Question 3: How many advising sessions, including telephone and e-mail contacts, have you had with your advisor during this academic year?	
Question 4: How much time did you spend in those sessions on average?	5
Question 5 (a): Have you been able to visit your advisor when you need to?	6
Question 5 (b): Have you been able to spend as much time with your advisor as needed?	7
Question 6: Please describe your experience with your present advisor	8
Question 7: Did your advisor place final responsibility on you for decision making?	9
Question 8: How would you rate your overall advising experience with your present advisor?	. 10
Question 9: Rank the three most important purposes for utilizing your advisor	. 11

Survey Response Report

The following is a detailed analysis of the survey response data.

Class of Respondents

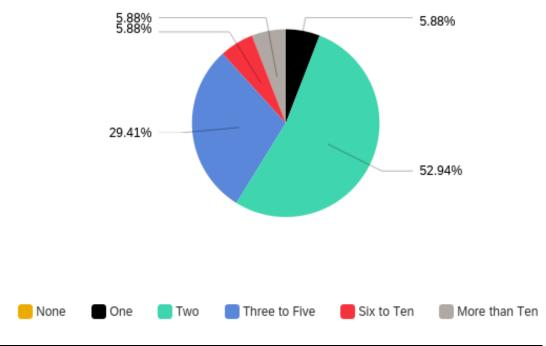


Answer	Response Percent	Response Count
Freshman	35.29%	6
Sophomore	23.53%	4
Junior	23.53%	4
Senior	17.65%	3
Graduate	0.00%	0
Total	100%	17

Major of Undergraduate Respondents

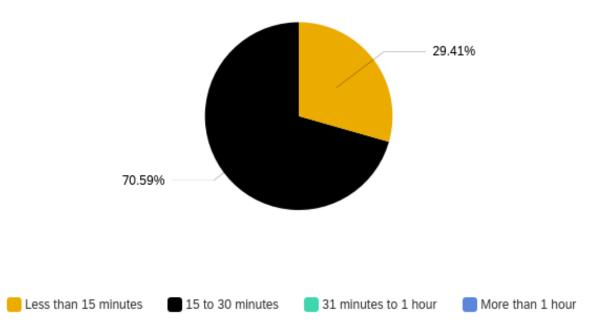
Answer	Response Percent	Response Count
Fashion Design and Retailing	100.00%	17
Total	100%	17

Question 3: How many advising sessions, including telephone and e-mail contacts, have you had with your advisor during this academic year?



Answer	Response Percent	Response Count
Two	52.94%	9
Three to Five	29.41%	5
One	5.88%	1
Six to Ten	5.88%	1
More than Ten	5.88%	1
None	0.00%	0
Total	100%	17

Question 4: How much time did you spend in those sessions on average?

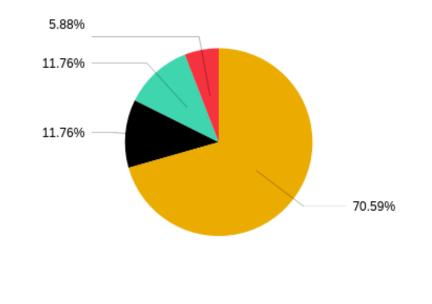


Answer	Response Percent	Response Count
15 to 30 minutes	70.59%	12
Less than 15 minutes	29.41%	5
31 minutes to 1 hour	0.00%	0
More than 1 hour	0.00%	0
Total	100%	17

Rarely (5)

N/A

Question 5 (a): Have you been able to visit your advisor when you need to?



Question	Almost Always (1)	(2)	(3)	(4)	Rarely (5)	N/A	Total
I have been able	70.59%	11.76%	11.76%	0.00%	5.88%	0.00%	100%
to visit my advisor when I needed to.	12	2	2	0	1	0	17

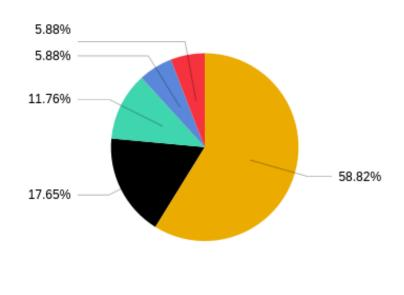
(3)

Almost Always (1)

Rarely (5)

N/A

Question 5 (b): Have you been able to spend as much time with your advisor as needed?



Question	Almost Always (1)	(2)	(3)	(4)	Rarely (5)	N/A	Total
I was able to spend as much time with my advisor as needed.	58.82% 10	17.65% 3	11.76% 2	5.88% 1	5.88% 1	0.00% 0	100% 17

(3)

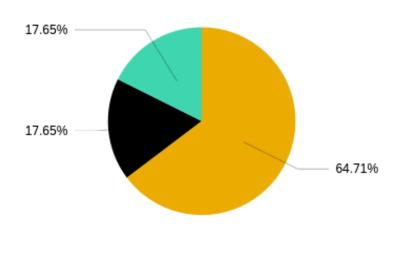
(2)

Almost Always (1)

Question 6: Please describe your experience with your present advisor.

Question	Very Much (1)	(2)	(3)	(4)	Not at All (5)	N/A	Total
Information from my advisor helped me select courses.	47.06% 8	47.06% 8	5.88% 1	0.00% 0	0.00% 0	0.00% 0	100% 17
My advisor's information about programs helped me clarify my college plans.	41.18% 7	35.29% 6	11.76% 2	5.88% 1	5.88% 1	0.00% 0	100% 17
My advisor's information about career opportunities helped me clarify my career goals.	23.53% 4	35.29% 6	11.76% 2	5.88 %	5.88 %	17.65% 3	100 % 17
Information from my advisor clarified or simplified college requirements or procedures	41.18% 7	35.29% 6	5.88% 1	11.76% 2	5.88% 1	0.00% 0	100 % 17
(e.g., degree requirements, drop/add, registration, etc.) I obtained helpful							
information from my advisor about resources and services on campus (e.g.,	41.18% 7	23.53 %	23.53 %	0.00% 0	5.88%	5.88%	100 %
student services, counseling, financial aid, etc.)							

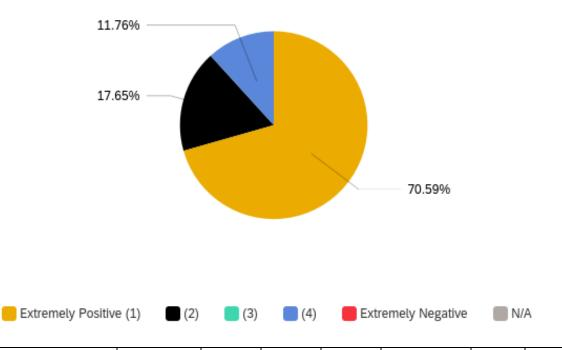
Question 7: Did your advisor place final responsibility on you for decision making?



Strongly Agree (1) (2) (3) (4) (5) N/A	Strongly Agree (1)	(2)	(3)	(4)	(5)	N/A
--	--------------------	-----	-----	-----	-----	-----

Question	Strongly Agree (1)	(2)	(3)	(4)	Strongly Disagree (5)	N/A	Total
As appropriate, my advisor places final responsibility for making decisions on me.	64.71%	17.65%	17.65%	0.00%	0.00%	0.00%	100%
	11	3	3	0	0	0	17

Question 8: How would you rate your overall advising experience with your present advisor?



Question	Extremely Positive (1)	(2)	(3)	(4)	Extremely Negative (5)	N/A	Total
How would you rate your overall advising experience with your present advisor?	70.59% 12	17.65% 3	0.00% 0	11.76% 2	0.00% 0	0.00% 0	100% 17

Question 9: Rank the three most important purposes for utilizing your advisor.

Question	1	2	3	Total
Selecting courses for your schedule		35.71%	7.14%	100%
Selecting courses for your schedule	8	5	1	14
Information about college requirements and/or procedures	11.11%	33.33%	55.56%	100%
Information about college requirements and/or procedures	1	3	5	9
Caroor Planning	55.56%	22.22%	22.22%	100%
Career Planning	5	2	2	9
Information about your skills, abilities, notantial, etc.	0.00%	44.44%	55.56%	100%
Information about your skills, abilities, potential, etc.	0	4	5	9
Discussing your grades or academic performance	50.00%	25.00%	25.00%	100%
Discussing your grades or academic performance	2	1	1	4
Discussing a course you are taking	0.00%	50.00%	50.00%	100%
Discussing a course you are taking	0	1	1	2
Other	0.00%	0.00%	100.00%	100%
Other	0	0	2	2
Chaosing a major	100.00%	0.00%	0.00%	100%
Choosing a major	1	0	0	1
Information about callege convices or resources	0.00%	100.00%	0.00%	100%
Information about college services or resources	0	1	0	1
Descend concerns	0.00%	0.00%	0.00%	100%
Personal concerns	0	0	0	0
Cotting a signature	0.00%	0.00%	0.00%	100%
Getting a signature	0	0	0	0

Other	
Figuring out course credits and study abroad issues.	
I feel these are all very important	