

Framingham State University

Academic Advising Survey Report 2022-23

(Appendix H)

Political Science

Total Respondents: 5

Office of Institutional Assessment

Mark Nicholas, Ph.D.

Jena Shepard, B.S., Assistant Director

Hope Singas, B.A., Administrative Assistant

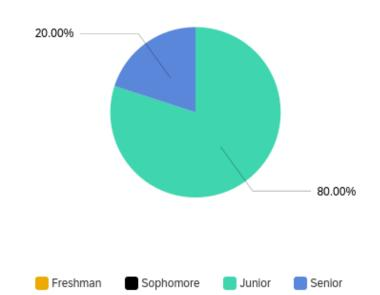
July 2023

Table Contents

Class of Respondents	. 3
Major of Undergraduate Respondents	. 3
Question 3: How many advising sessions, including telephone and e-mail contacts, have you had with your advisor during this academic year?	.4
Question 4: How much time did you spend in those sessions on average?	.5
Question 5 (a): Have you been able to visit your advisor when you need to?	.6
Question 5 (b): Have you been able to spend as much time with your advisor as needed?	.7
Question 6: Please describe your experience with your present advisor.	.8
Question 7: Did your advisor place final responsibility on you for decision making?	.9
Question 8: How would you rate your overall advising experience with your present advisor?	10
Question 9: Rank the three most important purposes for utilizing your advisor	11

Survey Response Report

The following is a detailed analysis of the survey response data.

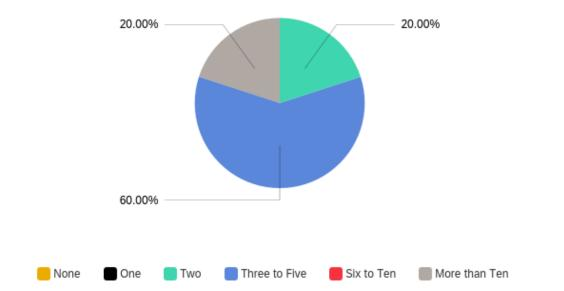


Class of Respondents

Answer	Response Percent	Response Count
Junior	80.00%	4
Senior	20.00%	1
Freshman	0.00%	0
Sophomore	0.00%	0
Graduate	0.00%	0
Total	100%	5

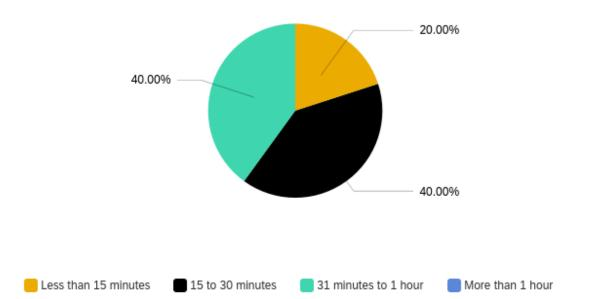
Major of Undergraduate Respondents

Answer	Response Percent	Response Count
Political Science	100.00%	5
Total	100%	5



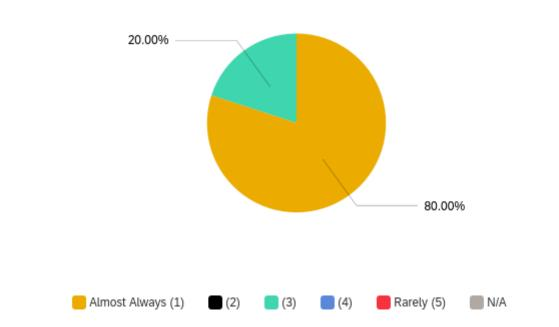
Question 3: How many advising sessions, including telephone and e-mail contacts, have you had with your advisor during this academic year?

Answer	Response Percent	Response Count
Three to Five	60.00%	3
Тwo	20.00%	1
More than Ten	20.00%	1
None	0.00%	0
One	0.00%	0
Six to Ten	0.00%	0
Total	100%	5



Question 4: How much time did you spend in those sessions on average?

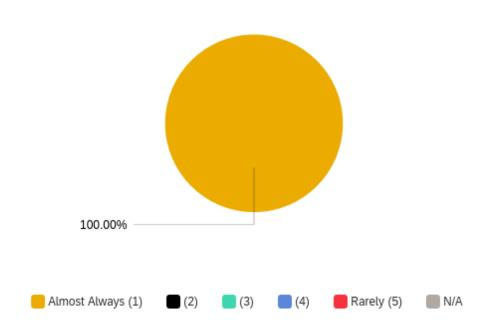
Answer	Response Percent	Response Count
15 to 30 minutes	40.00%	2
31 minutes to 1 hour	40.00%	2
Less than 15 minutes	20.00%	1
More than 1 hour	0.00%	0
Total	100%	5



Question 5 (a): Have you been able to visit your advisor when you need to?

Question	Almost Always (1)	(2)	(3)	(4)	Rarely (5)	N/A	Total
I have been able to visit my advisor when I needed to.	80.00% 4	0.00% 0	20.00% 1	0.00% 0	0.00% 0	0.00% 0	100% 5

Question 5 (b): Have you been able to spend as much time with your advisor as needed?

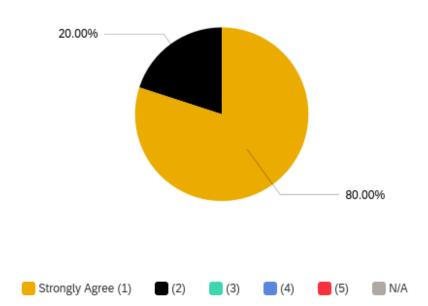


Question	Almost Always (1)	(2)	(3)	(4)	Rarely (5)	N/A	Total
I was able to spend as much time with my advisor as needed.	100% 5	0.00% 0	0.00% 0	0.00% 0	0.00% 0	0.00% 0	100% 5

Question	Very Much (1)	(2)	(3)	(4)	Not at All (5)	N/A	Total
Information from my advisor helped me select courses.	100% 5	0.00% 0	0.00% 0	0.00% 0	0.00% 0	0.00% 0	100% 5
My advisor's information about programs helped me clarify my college plans.	100% 5	0.00% 0	0.00% 0	0.00% 0	0.00% 0	0.00% 0	100% 5
My advisor's information about career opportunities helped me clarify my career goals.	80.00% 4	0.00% 0	0.00% 0	20.00% 1	0.00% 0	0.00% 0	100% 5
Information from my advisor clarified or simplified college requirements or procedures (e.g., degree requirements, drop/add, registration, etc.)	100% 5	0.00% 0	0.00% 0	0.00% 0	0.00% 0	0.00% 0	100% 5
I obtained helpful information from my advisor about resources and services on campus (e.g., student services, counseling, financial aid, etc.)	60.00% 3	20.00% 1	20.00% 1	0.00% 0	0.00% 0	0.00% 0	100% 5

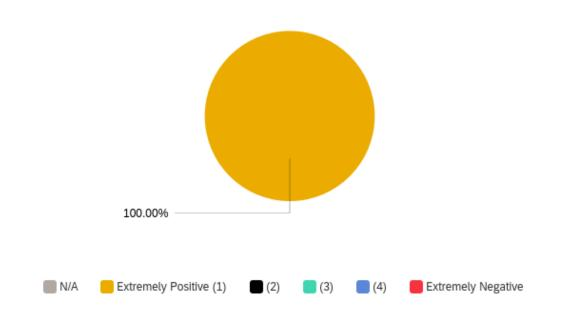
Question 6: Please describe your experience with your present advisor.

Question 7: Did your advisor place final responsibility on you for decision making?



Question	Strongly Agree (1)	(2)	(3)	(4)	Strongly Disagree (5)	N/A	Total
As appropriate, my advisor places final responsibility for making decisions on me.	80.00% 4	20.00% 1	0.00% 0	0.00% 0	0.00% 0	0.00% 0	100% 5

Question 8: How would you rate your overall advising experience with your present advisor?



Question	Extremely Positive (1)	(2)	(3)	(4)	Extremely Negative (5)	N/A	Total
How would you rate your overall advising experience with your present advisor?	100% 5	0.00% 0	0.00% 0	0.00% 0	0.00% 0	0.00% 0	100% 5

Question	1	2	3	Total
Colorting courses for some sole due (1st)	0.00%	100.00%	0.00%	100%
Selecting courses for your schedule (1 st)	0	4	0	4
Career Planning (2nd)	100.00%	0.00%	0.00%	100%
	3	0	0	3
Personal concerns (3 rd)	50.00%	0.00%	50.00%	100%
Personal concerns (5)	1	0	1	2
Discussing a course you are taking	0.00%	0.00%	100.00%	100%
Discussing a course you are taking	0	0	2	2
Information about college requirements and/or	100.00%	0.00%	0.00%	100%
procedures	1	0	0	1
Discussing your grades or academic performance	0.00%	100.00%	0.00%	100%
Discussing your grades or academic performance	0	1	0	1
Information about college convices or resources	0.00%	0.00%	100.00%	100%
Information about college services or resources	0	0	1	1
Choosing a major	0.00%	0.00%	0.00%	100%
Choosing a major	0	0	0	0
Information about your skills, abilities, notantial, ato	0.00%	0.00%	100.00%	100%
Information about your skills, abilities, potential, etc.	0	0	1	1
Other	0.00%	0.00%	0.00%	100%
	0	0	0	0
Cotting a signature	0.00%	0.00%	0.00%	100%
Getting a signature	0	0	0	0

Question 9: Rank the three most important purposes for utilizing your advisor.