

## FRAMINGHAM STATE UNIVERSITY Office of Assessment

# 2016 Academic Advising Survey Report Total Respondents: 170 (Appendix H)

Mark Nicholas, Ph.D., Director of Assessment Brittany Brown, BA, Staff Assistant

 $\underline{https://www.framingham.edu/about-fsu/office-of-assessment/}$ 

#### **Table of Contents**

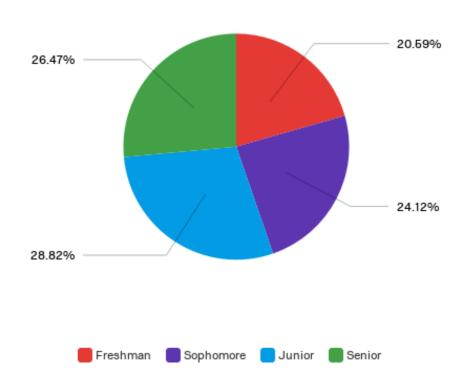
Respondent's Class	3
Majors of Undergraduate Respondents	
Question 3: How many advising sessions, including telephone and e-mail contacts, have you had with your advisor during this academic year?	
Question 4: How much time did you spend in those sessions on average?	7
Question 5 (a): Have you been able to visit your advisor when you need to?	8
Question 5 (b): Have you been able to spend as much time with your advisor as needed?	9
Question 6: Please describe your experience with your present advisor.	. 10
Question 7: Did your advisor place final responsibility on you for decision making?	. 11
Question 8: How would you rate your overall advising experience with your present advisor?	. 12
Question 9: Rank the three most important purposes for utilizing your advisor	. 13



#### **Survey Response Report**

The following is a detailed analysis of the survey response data.

#### **Respondent's Class**



Answer	Response Percent	Response Count
Freshman	20.59%	35
Sophomore	24.12%	41
Junior	28.82%	49
Senior	26.47%	45
Total	100%	170



### **Majors of Undergraduate Respondents**

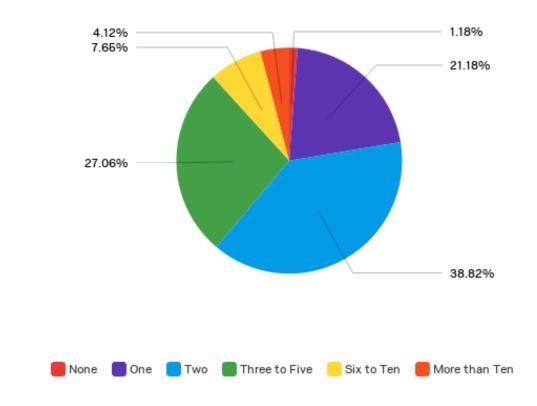
Answer	Response Percent	Response Count
Accounting	2.35%	4
American Sign Lang/English Interpreter	0.00%	0
Art History	0.59%	1
Biology	5.88%	10
Business and Information Technology	2.94%	5
Business Administration	1.18%	2
Chemistry	3.53%	6
Communication Arts	2.35%	4
Computer Science	5.29%	9
Criminology	3.53%	6
Earth Science	0.00%	0
Economics	1.18%	2
English	4.71%	8
Environmental Science and Policy	1.76%	3
Fashion Design and Retailing	4.12%	7
Finance	1.76%	3
Food and Nutrition	11.18%	19
Food Science	0.00%	0
Geography	0.59%	1
Global Studies	0.00%	0
History	6.47%	11
Liberal Studies	1.18%	2
Liberal Studies-Interdisciplinary (Geography and Earth Science)	0.00%	0
Liberal Studies-Interdisciplinary (Language Arts)	0.59%	1
Liberal Studies-Interdisciplinary (Natural Science)	1.18%	2



Liberal Studies-Interdisciplinary (Social Sciences)	0.00%	0
Management	4.12%	7
Marketing	1.76%	3
Mathematics	5.29%	9
Nursing	0.59%	1
Political Science	0.00%	0
Pre-Engineering	0.59%	1
Psychology	10.00%	17
Sociology	7.65%	13
Spanish	1.76%	3
Studio Art	3.53%	6
Undeclared	1.76%	3
Total	100%	169



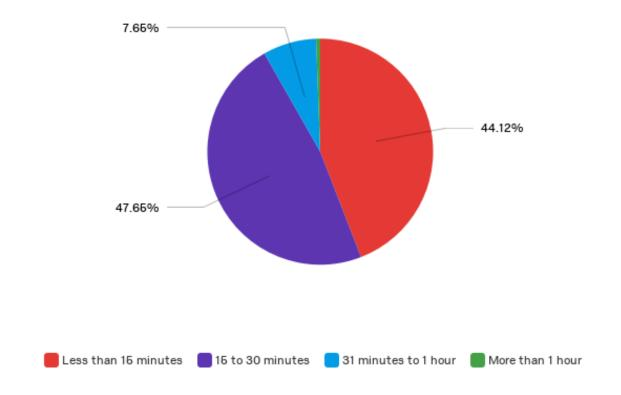
Question 3: How many advising sessions, including telephone and e-mail contacts, have you had with your advisor during this academic year?



Answer	Response Percent	Response Count
None	1.18%	2
One	21.18%	36
Two	38.82%	66
Three to Five	27.06%	46
Six to Ten	7.65%	13
More than Ten	4.12%	7
Total	100%	170



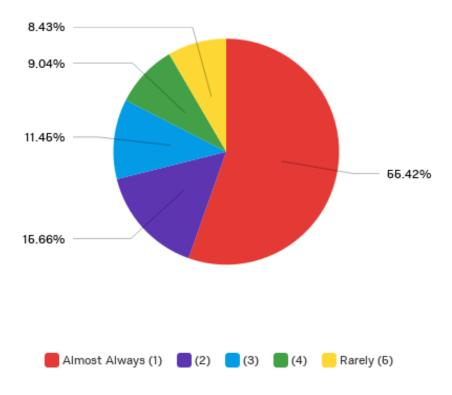
Question 4: How much time did you spend in those sessions on average?



Answer	Response Percent	Response Count
Less than 15 minutes	44.12%	75
15 to 30 minutes	47.65%	81
31 minutes to 1 hour	7.65%	13
More than 1 hour	0.59%	1
Total	100%	170



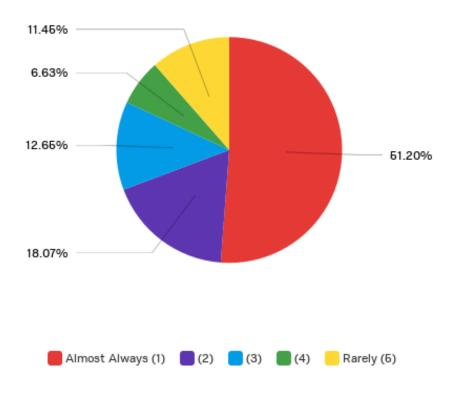
#### Question 5 (a): Have you been able to visit your advisor when you need to?



Question	Almost Always (1)	(2)	(3)	(4)	Rarely (5)	Total	Weighted Average
I have been able to visit my	55.42%	15.66%	11.45%	9.04%	8.43%	166	1.00
advisor when I needed to.	92	26	19	15	14	166	1.99



Question 5 (b): Have you been able to spend as much time with your advisor as needed?



Question	Almost Always (1)	(2)	(3)	(4)	Rarely (5)	Total	Weighted Average
I was able to spend as much time with my advisor as needed.	<b>51.20%</b> 85	<b>18.07%</b> 30	<b>12.65%</b> 21	<b>6.63%</b> 11	<b>11.45%</b> 19	166	2.09

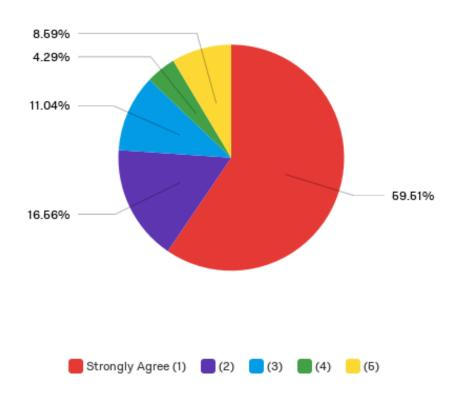


Question 6: Please describe your experience with your present advisor.

Question	Very Much (1)	(2)	(3)	(4)	Not at All (5)	(N/A)	Total	Weighted Average
Information from my advisor helped me select courses.	<b>38.82%</b> 66	<b>17.06%</b> 29	<b>20.59%</b> 35	<b>10.59%</b> 18	<b>11.76%</b> 20	<b>1.18%</b> 2	170	2.43
My advisor's information about programs helped me clarify my college plans.	<b>34.71%</b> 59	<b>18.24%</b> 31	<b>18.24%</b> 31	<b>12.35</b> % 21	<b>12.94%</b> 22	<b>3.53%</b> 6	170	2.61
My advisor's information about career opportunities helped me clarify my career goals.	<b>24.12%</b> 41	<b>13.53%</b> 23	<b>19.41%</b> 33	<b>14.12%</b> 24	<b>17.06%</b> 29	<b>11.76%</b> 20	170	3.22
Information from my advisor clarified or simplified college requirements or procedures (e.g., degree requirements, drop/add, registration, etc.)	<b>35.29%</b> 60	<b>24.71%</b> 42	<b>16.47%</b> 28	<b>8.24%</b> 14	<b>13.53</b> % 23	<b>1.76%</b> 3	170	2.45
I obtained helpful information from my advisor about resources and services on campus (e.g., student services, counseling, financial aid, etc.)	<b>29.41%</b> 50	<b>17.65%</b> 30	<b>20.00%</b> 34	<b>8.24%</b> 14	<b>19.41%</b> 33	<b>5.29%</b> 9	170	2.86



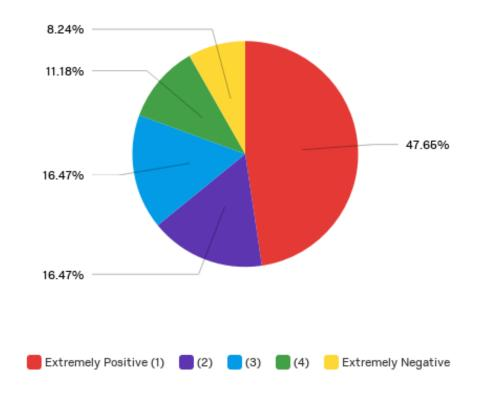
Question 7: Did your advisor place final responsibility on you for decision making?



Question	Strongly Agree (1)	(2)	(3)	(4)	Strongly Disagree (5)	Total	Weighted Average
As appropriate, my advisor places final responsibility for making decisions on me	<b>59.51%</b> 97	<b>16.56%</b> 27	<b>11.04%</b> 18	<b>4.29%</b> 7	<b>8.59%</b> 14	<b>100%</b> 163	1.86



Question 8: How would you rate your overall advising experience with your present advisor?



Question	Extremely	(2)	(3)	(4)	Extremely	Total	Weighted
	Positive				Negative		Average
	(1)				(5)		
How would you rate your	47.65%	16.47	16.47%	11.18%	8.24%	100%	2.16
overall advising	81	28	28	19	14	170	
experience with your							
present advisor?							



Question 9: Rank the three most important purposes for utilizing your advisor.

Question	1	2	3	Total
Discussing a course	29.41%	31.37%	39.22%	
you are taking	15	16	20	51
	50.59%	28.24%	21.18%	0.5
Career Planning	43	24	18	85
Selecting courses for	35.88%	39.69%	24.43%	121
your schedule	47	52	32	131
Information about college requirements and/or procedures	<b>35.05%</b> 34	<b>32.99%</b> 32	<b>31.96%</b> 31	97
Chaning a maior	22.22%	50.00%	27.78%	18
Choosing a major	4	9	5	10
Catting a signature	22.22%	55.56%	22.22%	18
Getting a signature	4	10	4	10
Personal concerns	15.00%	30.00%	55.00%	20
Personal concerns	3	6	11	20
Information about college services or resources	<b>8.33%</b> 2	<b>20.83%</b> 5	<b>70.83%</b> 17	24
Discussing your grades or academic performance	<b>21.88%</b> 7	<b>28.13%</b> 9	<b>50.00%</b> 16	32
Information about your skills, abilities, potential, etc.	<b>25.93%</b> 7	<b>25.93%</b> 7	<b>48.15%</b> 13	27
Other	<b>57.14%</b> 4	<b>0.00%</b> 0	<b>42.86%</b> 3	7

#### Other

Classes that will be available

Getting my pin

what to do about pre rec's / if registration process does not work

Getting my pin # to register for courses

Help to locate and follow procedures to ensue filing is accomplished

Required to get pin

Letting me choose my courses myself. I am fully capable of understanding my prerequisites for courses in the future. Advisors should not be mandatory in order to sign up for classes, they should be an option.

