# **Framingham State University**

## **Office of Institutional Research**

## **Graduate Alumni Survey Report 2020-21**

## **Domestic Programs**

**Target Population: 231** 

**Total Respondents: 45** 

Response Rate: 19.48%

February 2023

## **Table of Contents**

Introduction
Graduate Program Completed at FSU
Modality Type for Program
Post-Graduation Program Enrollment5
COVID-19 Impact on Student Status5
COVID-19 Impact on Employment Status
Employment Status
Employer Name7
Employer Industry7
Employer Location
Employers Located in Massachusetts by Region8
Employers Located Outside of Massachusetts8
Employers Located Outside of the United States8
Importance of Research Skills in Current Position10
Importance of Other Skills in Current Position11
Extracurricular Activity Participation at FSU11
Rating of Resources at FSU12
Rating of Research Skills Developed at FSU12
Rating of Other Skills Developed at FSU13
Current Salary13
Demographics14
Racial Background14
Gender14
Transgender Status14
Alumni Interests14
Communication Preferences15
Primary Goal for Completing Degree Program at FSU15
Career Advancement Post-Graduation16
Comments and Feedback17

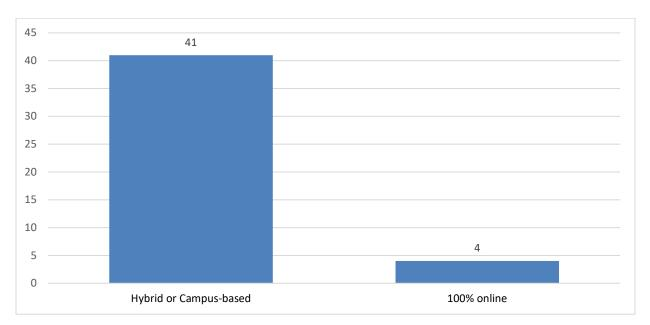
#### Introduction

The Graduate Alumni Survey was sent out, via email, in December 2022 to a total of 231 Framingham State University alumni that completed their graduate degree domestically in the 2020-2021 academic year. The Office of Institutional Research received 45 survey responses giving the survey a response rate of 19.48%.

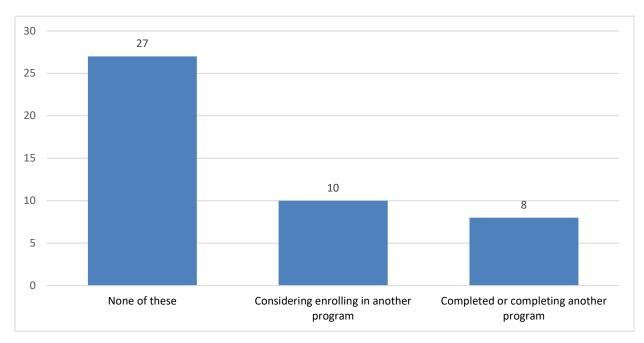
### **Graduate Program Completed at FSU**

Answer	Response Percent	Response Count
Master of Science in Nursing - Education	15.56%	7
Master of Healthcare Administration	11.11%	5
Master of Arts - Counseling Psychology	11.11%	5
Master of Education - Special Education	8.89%	4
Master of Education - Secondary Education	6.67%	3
Master of Education - Nutrition Education	6.67%	3
Master of Education - Literacy & Language	6.67%	3
Master of Education - Teaching English as a Second Language	4.44%	2
Master of Public Administration	4.44%	2
Master of Business Administration - Management	4.44%	2
Master of Human Resources	4.44%	2
Master of Science - Food and Nutrition	4.44%	2
Professional Science Master's Degree in Biotechnology	4.44%	2
Master of Education - Art	4.44%	2
Master of Education - Educational Technology	2.22%	1
Total	100%	45





Answer	Response Percent	Response Count
Hybrid or Campus-based	91.11%	41
100% online	8.89%	4
Total	100%	45



## **Post-Graduation Program Enrollment**

Answer	Response Percent	Response Count
None of these	60.00%	27
Considering enrolling in another degree or certificate program	22.22%	10
Completed another degree or certificate after my graduating	8.89%	4
Currently enrolled in another degree or certificate program	8.89%	4
Total	100%	45

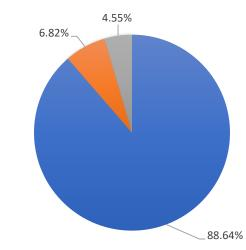
## **COVID-19 Impact on Student Status**

Answer	Response Percent	Response Count
Yes	25.00%	2
No	75.00%	6
Total	100%	8

### **COVID-19 Impact on Employment Status**

Answer	Percent of Cases*	<b>Choice Count</b>
Not Applicable (N/A)	34.09%	15
Working similar hours	29.55%	13
Working remotely	22.73%	10
Other, please specify	11.36%	5
Working more hours due to COVID-19	9.09%	4
Currently unemployed	4.55%	2
Working reduced hours	0.00%	0
Furloughed	0.00%	0
Company is permanently or temporarily closed	0.00%	0
Total Response Count		49

\*Percent of Cases (Number of times the factor was selected divided by the number of respondents who answered the question)



### **Employment Status**

■ Employed Full-Time ■ Employed Part-Time ■ Not currently employed

Answer	Response Percent	Response Count
Employed, full-time, same field as degree	77.27%	34
Employed, full-time, somewhat related to degree	9.09%	4
Employed, full-time, unrelated to degree	2.27%	1
Employed, part-time, same field as degree	4.55%	2
Employed, part-time, somewhat related to degree	2.27%	1
Employed, part-time, unrelated to degree	0.00%	0
Not currently employed	4.55%	2
Total	100%	44

## Employer Name

Answer	Response Percent	Response Count
Newton-Wellesley Hospital	5.56%	1
Mass Bay Community College	11.11%	2
Self Employed	5.56%	1
Natick Public Schools	5.56%	1
Northborough Public Schools	5.56%	1
Advocates	5.56%	1
Westford Public Schools	5.56%	1
Department of Public Utilities	5.56%	1
Massachusetts General Hospital	5.56%	1
The Mentor Network	5.56%	1
Merraine Group	5.56%	1
Aptar Pharma	5.56%	1
International School of Advanced Learning	5.56%	1
Beth Israel Deaconess Medical Center	5.56%	1
Empower Yourself Counselling	5.56%	1
Lexington Public Schools	5.56%	1
Ashland Public Schools	5.56%	1
Total	100%	18

## **Employer Industry**

Answer	Response Percent	Response Count
Elementary or secondary education (public or private)	30.95%	13
Higher education (public or private)	4.76%	2
Private for-profit corporation/company/group practice	21.43%	9
Private non-profit organization (except education)	16.67%	7
Government, institution or agency (except education or military)	7.14%	3
Self-employed in own business or professional non-group practice	4.76%	2
Military	0.00%	0
Other, please specify	14.29%	6
Total	100%	42

Other, please specify
Child advocacy
HEALTHCARE CONSULTING
Hospital

Executive search firm
Medical center
Biotechnology company

### **Employer Location**

Answer	Response Percent	Response Count
Massachusetts	83.33%	35
Outside the U.S.	7.14%	3
Other New England State (CT, ME, NH, RI, VT)	4.76%	2
Other U.S. state or territory	4.76%	2
Total	100%	42

### **Employers Located in Massachusetts by Region**

Answer	<b>Response Percent</b>	<b>Response Count</b>
Middlesex	31.43%	11
Suffolk / Boston	31.43%	11
Worcester County	17.14%	6
Norfolk	14.29%	5
Western MA	2.86%	1
Bristol, Plymouth, Barnstable, Dukes and Nantucket County	2.86%	1
Essex	0.00%	0
Total	100%	35

### **Employers Located Outside of Massachusetts**

Answer	Response Percent	Response Count
New Hampshire	25.00%	1
Rhode Island	25.00%	1
Florida	25.00%	1
New York	25.00%	1
Total	100%	4

## Employers Located Outside of the United States

Answer	<b>Response Percent</b>	<b>Response Count</b>
Ecuador	66.67%	2
India	33.33%	1
Total	100%	3

Question	Not Important	Somewhat Important	Important	Very Important	Essential	Total
	0.00%	7.69%	12.82%	41.03%	38.46%	100%
Identifying and solving	0	3	5	16	15	39
problems	7.6	59%		79.4	9%	
	:	3		31	L	
	0.00%	0.00%	26.32%	39.47%	34.21%	100%
Locating and applying	0	0	10	15	13	38
information/data	0.0	00%		73.68%		
	0			28		
	22.86%	25.71%	31.43%	11.43%	8.57%	100%
Designing and executing	8	9	11	4	3	35
research	48.	57%		20.00%		
	1	.7		7		
	5.41%	10.81%	24.32%	32.43%	27.03%	100%
Analyzing data	2	4	9	12	10	37
Analyzing data	16.22%			59.4	6%	
		6		22	2	

## Importance of Research Skills in Current Position

<b>Importance of Other</b>	<b>Skills in Current Position</b>
----------------------------	-----------------------------------

Question	Not Important	Somewhat Important	Important	Very Important	Essential	Total
	2.86%	0.00%	37.14%	28.57%	31.43%	100%
Making presentations that fit	2.80%	0.0078	13	10	11	35
audience interests	_	6%	13	60.0		35
		1		21		
		29.03%	12.00%			1000/
	48.39%		12.90%	3.23%	6.45%	100%
Grant writing	15	9	4	1	2	31
U U		42%		9.68		
		4		3		
	22.86%	25.71%	11.43%	17.14%	22.86%	100%
Writing reports, articles,	8	9	4	6	8	35
books, etc.	48.	57%		40.0	0%	
	1	.7		14		
	2.56%	0.00%	10.26%	15.38%	71.79%	100%
	1	0	4	6	28	39
Working collaboratively	2.5	6%	87.18%		8%	
		1	34		ļ	
	2.63%	2.63%	23.68%	28.95%	42.11%	100%
Teaching or training groups of	1	1	9	11	16	38
people	5.2	.6%		71.05%		
		2		27	7	
	8.33%	11.11%	30.56%	8.33%	41.67%	100%
Managing others in work	3	4	11	3	15	36
settings	19.44%			50.00%		
U.S. C.	7			18		
	36.67%	23.33%	13.33%	6.67%	20.00%	100%
	11	7	4	2	6	30
Managing budgets		60.00%			-	
		.8		8		

## Extracurricular Activity Participation at FSU

Answer	Percent of Cases*	Choice Count
Practicum	28.13%	18
Capstone experience	23.44%	15
Field work (within courses)	12.50%	8
Thesis	10.94%	7
Internship	9.38%	6
Graduate Assistantship	4.69%	3
Work study	1.56%	1
Total Response Count		64

\*Percent of Cases (Number of times the factor was selected divided by the number of respondents who answered the question)

## Rating of Resources at FSU

Question	1	2	3	4	5	Total
	0.00%	5.00%	20.00%	37.50%	37.50%	100%
Course work	0	2	8	15	15	40
Course work	5.0	0%		75.0	00%	
		2		3	0	
	0.00%	2.50%	32.50%	32.50%	32.50%	100%
Communication with faculty	0	1	13	13	13	40
	2.5	0%		65.0	00%	
	1			2	6	
	2.56%	12.82%	25.64%	25.64%	33.33%	100%
Communication with program coordinators	1	5	10	10	13	39
or advisors	15.38%			58.97%		
	6			2	3	
	13.51%	27.03%	32.43%	13.51%	13.51%	100%
Networking opportunities	5	10	12	5	5	37
networking opportunities	40.54%			27.03%		
	1	5		1	0	
	31.43%	17.14%	28.57%	14.29%	8.57%	100%
Career services	11	6	10	5	3	35
	48.57%			22.8	86%	
	1	.7		8	3	

## Rating of Research Skills Developed at FSU

Question	1	2	3	4	5	Total
	0.00%	2.56%	15.38%	30.77%	51.28%	100%
Identifying and colving problems	0	1	6	12	20	39
Identifying and solving problems	2.5	6%		82.0	05%	
	-	1		3	2	
	0.00%	2.56%	10.26%	38.46%	48.72%	100%
Locating and applying information (data	0	1	4	15	19	39
Locating and applying information/data	2.56%			87.18%		
	1			3	4	
	0.00%	5.41%	32.43%	21.62%	40.54%	100%
Decigning and executing research	0	2	12	8	15	37
Designing and executing research	5.4	1%		62.1	16%	
		2		2	3	
	0.00%	5.13%	25.64%	23.08%	46.15%	100%
Analysing data	0	2	10	9	18	39
Analyzing data	5.1	3%		69.2	23%	
		2		2	7	

Question	1	2	3	4	5	Total
	0.00%	0.00%	17.95%	15.38%	66.67%	100%
Making clear formal presentations that fit	0	0	7	6	26	39
audience interests	0.0	0%		66.0	57%	
	(	כ		3	2	
	9.52%	19.05%	38.10%	14.29%	19.05%	100%
Grant writing	2	4	8	3	4	21
	19.0	05%		19.0	)5%	
	6	5		-	7	
	0.00%	0.00%	13.16%	31.58%	55.26%	100%
Writing reports, articles, books, etc.	0	0	5	12	21	38
	0.00%			55.2	26%	
	0			3	3	
	0.00%	0.00%	12.82%	28.21%	58.97%	100%
Working collaboratively	0	0	5	11	23	39
working conductively	0.00%			58.97%		
	0			3	4	
	2.86%	0.00%	22.86%	22.86%	51.43%	100%
Teaching or training groups of people	1	0	8	8	18	35
reacting of training groups of people		0.00%			43%	
	1			2	6	
	0.00%	3.70%	25.93%	33.33%	37.04%	100%
Managing others in work settings	0	1	7	9	10	27
	3.7	'0%			04%	
	· · · · · ·	1			9	
	15.00%		40.00%	20.00%	15.00%	100%
Managing budgets	3	2	8	4	3	20
	10.00%				00%	
	ļ	5			7	

## Rating of Other Skills Developed at FSU

## **Current Salary**

Answer	Response Percent	Response Count
Under \$24,999	8.11%	3
\$25,000 - \$49,999	10.81%	4
\$50,000 - \$74,999	27.03%	10
\$75,000 - \$99,999	32.43%	12
\$100,000 - \$149,999	16.22%	6
\$150,000 - \$199,999	2.70%	1
Over \$200,000	2.70%	1
Total	100%	37

#### Demographics

#### **Racial Background**

Answer	Response Percent	Response Count
White	78.05%	32
Hispanic	9.76%	4
Black/African American	9.76%	4
Multi-Race	2.44%	1
Asian	0.00%	0
American Indian/Alaskan Native	0.00%	0
Cape Verdean	0.00%	0
Native Hawaiian/Other Pacific Islander	0.00%	0
Total	100%	41

#### Gender

Answer	Response Percent	Response Count
Female	71.79%	28
Male	28.21%	11
Non-binary/third gender	0.00%	0
I use another term	0.00%	0
Prefer not to say	0.00%	0
Total	100%	39

#### **Transgender Status**

Answer	Response Percent	Response Count
Yes	0.00%	0
No	97.44%	38
Prefer not to say	2.56%	1
Total	100%	39

### **Alumni Interests**

Answer	Percent of Cases*	Choice Count
Professional networking opportunities	51.28%	20
Receiving Graduate Alumni/ae communications	38.46%	15
Participating in Alumni events	25.64%	10
Interacting socially, non-professionally, with other alumni	20.51%	8
Participating in University-wide events	15.38%	6
Returning to/Visiting campus	15.38%	6
Total Response Count		39

\*Percent of Cases (Number of times the factor was selected divided by the number of respondents who answered the question)

### **Communication Preferences**

Answer	Percent of Cases*	Choice Count
Email	76.92%	30
Websites	12.82%	5
Facebook	12.82%	5
Other, please specify	12.82%	5
Personal contact	7.69%	3
Twitter	5.13%	2
Other social media	5.13%	2
Total Response Count		39

\*Percent of Cases (Number of times the factor was selected divided by the number of respondents who answered the question)

Other, please specify
Mail
Mail
None None
None
Not interested

Other social media, please specify	
LinkedIn	
LinkedIn	

## Primary Goal for Completing Degree Program at FSU

Learning more about HR and getting a better job
Advancing in my career
Deepening my understanding and skills in business management
Become an educator
Advancement both professionally and personally
Get my masters degree
Advancement
Employment in field
Licensure and getting a job as teacher
Gainful employment
Continuing to maintain high level of education in the nursing field. Keeping my job [redacted]
Obtaining a Masters degree as a means of maintaining my teaching position.
Becoming a special educator
Career Advancement
Enter the teaching profession
To be a better educator
To be a better educator

To help me advance

To get a great job in the Healthcare industry and develop new skills.

getting a Masters Degree

Learning crucial soft skills and technical training to make myself more hirable.

Become a therapist/outpatient clinician

To complete a second masters degree in my field.

Getting a Masters degree

Gain skills in Healthcare Administration [redacted]

Earning my masters

Professional Growth

Working in nursing education

Advancing my career

To learn more about HR

Desire to complete a graduate degree

Completing the Masters of Education in order to satisfy job requirements.

learn media

Becoming a literary specialist and getting an additional masters.

Gaining knowledge of the field and credentials to work in the field

Adding a second masters degree in the field of education to my resume.

To be a Counseling Psychologist.

#### **Career Advancement Post-Graduation**

Upon completing my Masters degree I received a pay increase.

Went from classroom teacher to specialist.

Revived higher pay and more desirable position

Promoted to Academic Coordinator and have also begun a position as Community and Engagement Coordinator [redacted].

[redacted] Education Advisory Council member, technical director for school play

Received the guiding the way award

[Redacted] Received award for being a top healthcare leader [redacted] by IFAH (International Forum On Advancements in Healthcare) [redacted]

Got a new job with a new company

After graduating at FSU, I got a full-time internship at [redacted] and 1 year later I was hired as a full-time employee.

None

I managed an Insurance Company [redacted]

Running entire special Ed. Program

Senior Nurse Fellow

Went from lab tech/ intern at first company to [Promotion 1], [Promotion 2], Promoted to [Promotion 3], then to [Promotion 4] with [a handful of] direct reports.

New position as Nurse Practice Specialist

Promotion
I have passed the licensure exam to become an LMHC
Featured in (magazine) [redacted] as an entrepreneur [redacted]
None
None
None

#### **Comments and Feedback**

Excellent academic experience as an international student, unfortunately the campus experience got truncated due to the pandemic. Would love to contribute towards academic via remote teaching if opportunity arises. Had an excellent experience as a visiting faculty teaching Healthcare Strategy and Marketing.

I would be interested in teaching at FSU in the future. I would love to be part of the solution of adding more digital/ graphic design / ux classes to the department. One of the things that I was disappointed in FSU was the lack of digital design courses offered at the graduate level and ended up supplementing those classes through transfer credits.

The faculty as FSU, particularly in the Literacy & Language program, were professional and inspirational. I appreciated their guidance and support.

Great experience, my professors were very helpful. Assisting in every step of the course work. Special Thank you [redacted] all the PSM faculty as well as the financial Aid office and everyone who works in FSU

I noticed there were no questions regarding the cost of the graduate program. While FSU was a far more affordable option than many other graduate programs I looked into, I still wonder why the price tag is so exorbitant. Perhaps if there weren't so many frivolous levels of bureaucracy built into the college system it could function as it should, as a means to educate students and advance careers of professionals. Instead we have departments such as the one conducting this survey "the Office of Institutional Effectiveness! Honestly, this sounds like a comic's punchline. I'd be embarrassed to [redacted] admit that I receive a paycheck for working in such a department.

To be clear, I appreciated the work of the professors and valued the courses that comprised the graduate program I belonged to. I simply can't tolerate the bloated cost of "higher education". As a parent of two recent college graduates, I fully understand that this is a broken system that will not continue as currently constituted. "Forgiving debt" is certainly not a solution "more like an additional crime added to the original offense. The real solution is cutting costs and if anyone working in so called "higher education" can't figure that out it simply speaks to the institutional greed that so permeates education in America today.